

WPA Migration Mode: WEP is back to haunt you...

Leandro Meiners (Imeiners@coresecurity.com / @gmail.com)

Diego Sor (dsor@coresecurity.com / diegos@gmail.com)



www.coresecurity.com

--- Agenda

- Introduction to WEP
- Introduction to WPA Migration Mode
- Attacking WPA Migration Mode
- Mitigations and recommendations



www.coresecurity.com

Introduction to WEP

The boring...



0 0 0 0

Introduction to WEP



www.coresecurity.com

WEP Properties

WEP's confidentiality:

- Based on RC4, which is a symmetric stream cipher:
 - » Symmetric: the encryption and decryption keys are the same.
 - » Stream cipher: encryption occurs one digit at a time.

WEP's integrity:

- Based on a ICV (Integrity Check Value):
 - » Implemented as a CRC-32.

WEP's key management:

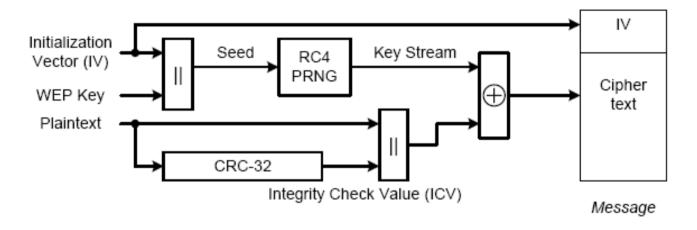
- IEEE 802.11 does not define any key management service:
 - » WEP depends on an external key distribution/management mechanism.
 - » Generally, WEP keys are set manually.

Introduction to WEP



www.coresecurity.com

WEP Encapsulation



- 1. Seed generation: The secret key is concatenated with an initialization vector (IV) (i.e. IV || Secret Key)
- 2. Compute ICV: CRC-32 of the plaintext (payload data)
- 3. Compute Key stream: Key stream = RC4(seed)
- 4. Encryption: Cipher text = Key stream XOR (Plaintext || ICV)
- 5. Message = IV || Cipher text

Introduction to WEP



www.coresecurity.com

WEP Message tampering

- WEP ICV (i.e. CRC-32) is linear with respect to the XOR operation:
 - CRC-32(A XOR B) = CRC-32(A) XOR CRC-32(B)
- Let M = Plaintext message and K = Keystream, then:
 - C = [M || ICV(M)] XOR K
- It is possible to construct C_2 , where C_2 's plaintext is $M_2 = M \times A$, knowing only C and Δ , in the following manner:
 - $C_2 = C XOR [\Delta || ICV(\Delta)]$

Or... in layman's terms:

- XOR the data with the mask (△)
- XOR the ICV with the ICV of the mask (ICV(∆))



www.coresecurity.com

Introduction to WPA Migration Mode

Starting to get interesting...

0 0 0 0



www.coresecurity.com

What is WPA Migration Mode?

Cisco's WPA Migration Mode allows stations that support the following types of authentication and encryption schemes, to associate to the access point using the same SSID:

- WPA clients capable of TKIP and authenticated key management.
- IEEE802.1X compliant clients (such as legacy LEAP clients and clients using TLS) capable of authenticated key management but not TKIP.
- WEP clients not capable of TKIP or authenticated key management.



www.coresecurity.com

How WPA Migration Mode works

- WPA Cipher Suite configuration:
 - Multicast Cipher Suite: WEP
 - Unicast Cipher Suite: TKIP

```
    ■ Frame 114 (214 bytes on wire, 214 bytes captured)

    ⊞ Radiotap Header v0, Length 24

■ IEEE 802.11 Beacon frame Flags: .......
 IEEE 802.11 wireless LAN management frame

    □ Tagged parameters (150 bytes)

   ⊞ SSID parameter set: "migrate"
   ⊞ Supported Rates: 1.0(B) 2.0(B) 5.5(B) 6.0(B) 9.0(B) 11.0(B) 12.0(B) 18.0(B)

    □ DS Parameter set: Current Channel: 3

   ⊞ Traffic Indication Map (TIM): DTIM 0 of 2 bitmap empty
   H ERP Information: no Non-ERP STAS, do not use protection, short or long preambles
   ⊞ Cisco Unknown 1 + Device Name

    □ Vendor Specific: WPA

       Tag Number: 221 (Vendor Specific)
      Tag length: 24
      Tag interpretation: WPA IE, type 1, version 1
      Tag interpretation: Multicast cipher suite: WEP (104-bit)
      Tag interpretation: # of unicast cipher suites: 1
      Tag interpretation: Unicast cipher suite 1: TKIP
      Tag interpretation: # of auth key management suites: 1
       Tag interpretation: auth key management suite 1: PSK
       Tag interpretation: Not interpreted

    □ Vendor Specific: Aironet Unknown
```

- Using WEP as multicast cipher allows WEP and WPA stations to decrypt multicast traffic.
- AP tracks encryption capabilities of each station, and because IEEE 802.11 networks are switched, the AP forwards unicast frames encrypted appropriately (WEP or TKIP).



www.coresecurity.com

Configuring WPA Migration Mode

- WPA optional
- A cipher suite containing TKIP and 40-bit or 128-bit WEP
- A static WEP key in key slot 2 or 3



www.coresecurity.com

Detecting an AP with WPA Migration Mode

Wireshark Filter:

- Beacon frame:
 - wlan.fc.type_subtype == 0x08
- Has a WPA Information element:
 - wlan_mgt.tag.number == 221
- Multicast cipher suite is WEP (40 or 104 bit):
 - wlan_mgt.tag.interpretation == "Multicast cipher suite: WEP (40-bit)"
 - wlan_mgt.tag.interpretation == "Multicast cipher suite: WEP (104-bit)"
- Unicast cipher suite is TKIP:
 - wlan_mgt.tag.interpretation == "Unicast cipher suite 1: TKIP"



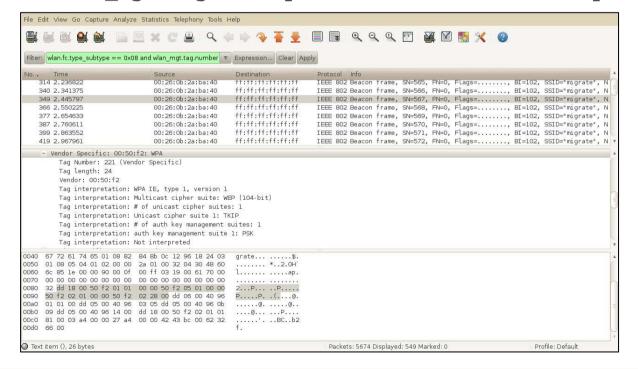
www.coresecurity.com

Detecting an AP with WPA Migration Mode (2)

Wireshark Filter:

wlan.fc.type_subtype == 0x08 and wlan_mgt.tag.number == 221 and
 (wlan_mgt.tag.interpretation == "Multicast cipher suite: WEP (40-bit)" or wlan_mgt.tag.interpretation == "Multicast cipher suite:
WEP (104-bit)") and wlan mgt.tag.interpretation == "Unicast cipher

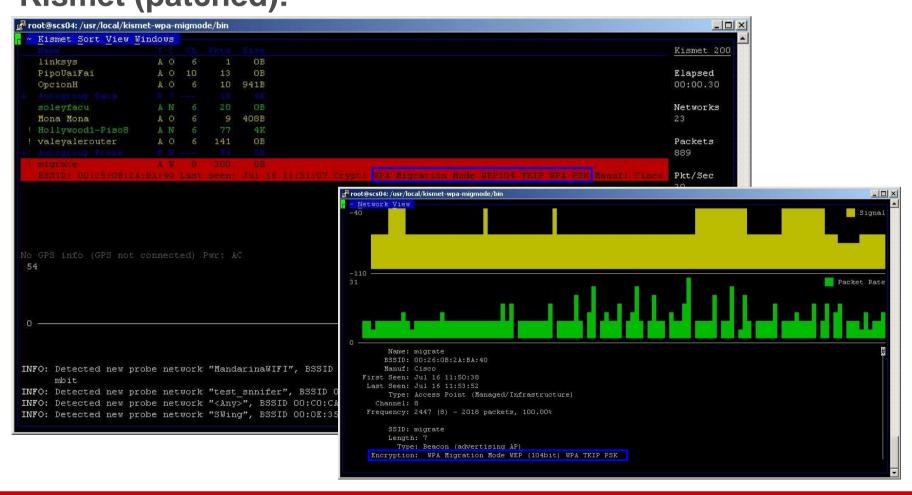
suite 1: TKIP"





www.coresecurity.com

• Detecting an AP with WPA Migration Mode (3) Kismet (patched):





www.coresecurity.com

Attacking WPA Migration Mode

Now we are talking...

0 0 0 0



www.coresecurity.com

Scenarios

"The effect of supporting both static or dynamic WEP clients and WPA clients is that **security will operate at the least-secure level common to all devices**. In WPA Migration Mode, although WPA key authentication, perpacket keying, and message integrity are enabled, this is not enforced for all clients. As a result, a **passive WEP key attack could be launched against WEP users**."

-- Cisco Systems WI-FI PROTECTED ACCESS, WPA2 AND IEEE 802.11I Q&A, 2004

- WEP stations still hanging around...
- No WEP stations in sight...



www.coresecurity.com

WEP stations still hanging around...

- 1. Passively wait (and capture) for a broadcast ARP frame (distinguished by its characteristic size) that is answered by a WEP station.
- 2. Replay the captured frame (with the From-DS bit set).
- 3. Capture the ARP replies sent by the WEP station (under attack).
- 4. Run aircrack-ng against the captured frames to obtain the WEP key.

Just fire aireplay-ng against a WEP station:

aireplay-ng -2 -b <BSSID> -d FF:FF:FF:FF:FF:FF -f 1 -m 68 -n 86 <WIFI INTERFACE> http://aircrack-ng.org/doku.php?id=how to crack wep via a wireless client



www.coresecurity.com

No WEP stations in sight...

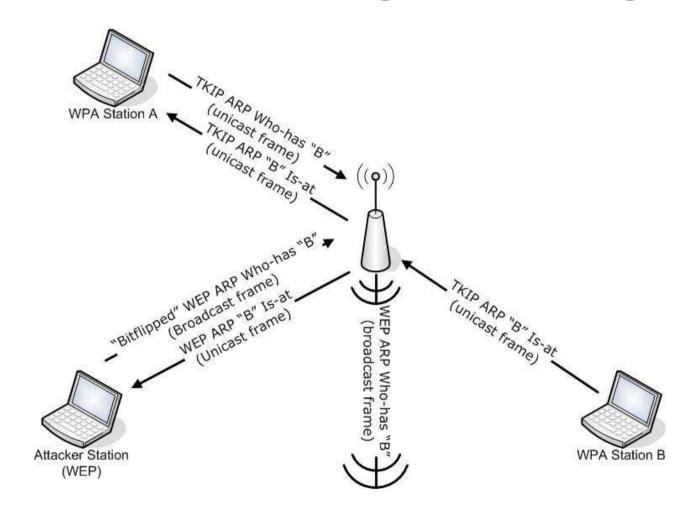
- 1. Perform an authentication and association as a WEP station against the target access point.
- 2. Passively wait (and capture) for a broadcast ARP frame (distinguished by its characteristic size.).
- 3. "Bitflip" the captured frame to convert it into a ARP request sent by the attacker station (from a random IP address).
- 4. Replay the "bitflipped" frame with the To-DS bit set.
- 5. Capture the ARP requests and replies forwarded by the access point.
- 6. Run aircrack-ng against the captured frames to obtain the WEP key.

http://corelabs.coresecurity.com/index.php?module=Wiki&action=view&type=publication&name=WPA_MIGRATION_MODE



www.coresecurity.com

No WEP stations in sight: in drawing





www.coresecurity.com

No WEP stations in sight: the aircrack-ng way!

- 1. Perform an authentication and association as a WEP station against the target access point.
- 2. Passively wait (and capture) for a broadcast ARP frame (distinguished by its characteristic size.).
- 3. Replay the captured frame with the To-DS bit set.
- 4. Capture the ARP requests forwarded by the access point.
- 5. Run aircrack-ng against the captured frames to obtain the WEP key.

Just fire aireplay-ng in interactive mode and wait for a WEP broadcast ARP frame forwarded by the AP:

aireplay-ng -2 -p 0841 -c FF:FF:FF:FF:FF:FF -b <BSSID> -h <Attack MAC> <WIFI INTERFACE> http://aircrack-ng.org/doku.php?do=show&id=how_to_crack_wep_with_no_clients



www.coresecurity.com

Demo: Attacking WPA Migration Mode

After all, it is what we came for...

0 0 0 0



www.coresecurity.com

Broadcast Key Rotation

"The access point generates and distributes a dynamic group key when the last non-key management (static WEP) client disassociates, and it distributes the statically configured WEP key when the first non-key management (static WEP) client authenticates. In **WPA migration mode**, this feature **significantly improves the security** of key-management capable clients **when there are no static-WEP clients** associated to the access point"

-- Cisco Systems
Cisco IOS Software Configuration Guide for Cisco Aironet Access Points

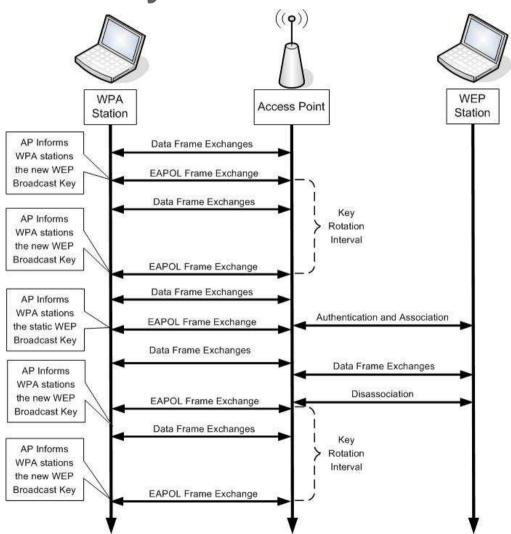
Configuring broadcast key rotation in WPA Migration Mode

```
ap# configure terminal
ap(config)# interface dot11radio 0
ap(config)# broadcast-key change 300 capability-change
ap(config)# end
ap#
```



www.coresecurity.com

Broadcast Key Rotation: in drawing





www.coresecurity.com

Bypassing Broadcast Key Rotation

1. Perform an authentication and association as a WEP station against the target access point.

Just fire aireplay-ng to perform a fake authentication:

aireplay-ng -1 0 -e <SSID> -a <BSSID> -h <Attack MAC> <WIFI INTERFACE>
 http://aircrack-ng.org/doku.php?id=fake_authentication



www.coresecurity.com

Demo: Bypassing Broadcast Key Rotation

Everybody likes a second demo...

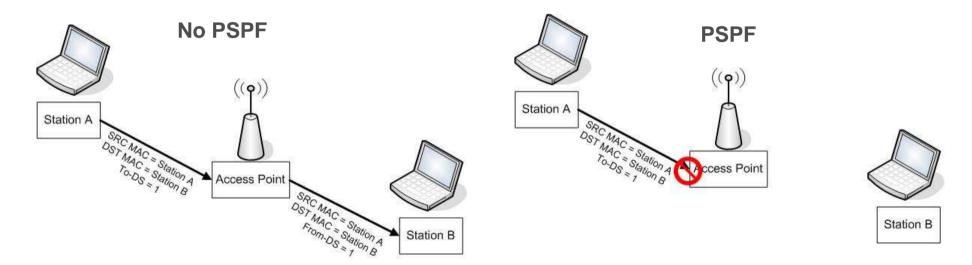
0 0 0 0



www.coresecurity.com

PSPF (a.k.a. Client/AP Isolation)

- Security feature that blocks station-to-station traffic.
- Station sends frame to another station (through AP). Frame must be a To-DS type frame. AP drops frame (To-DS frame with destination on the wireless side).



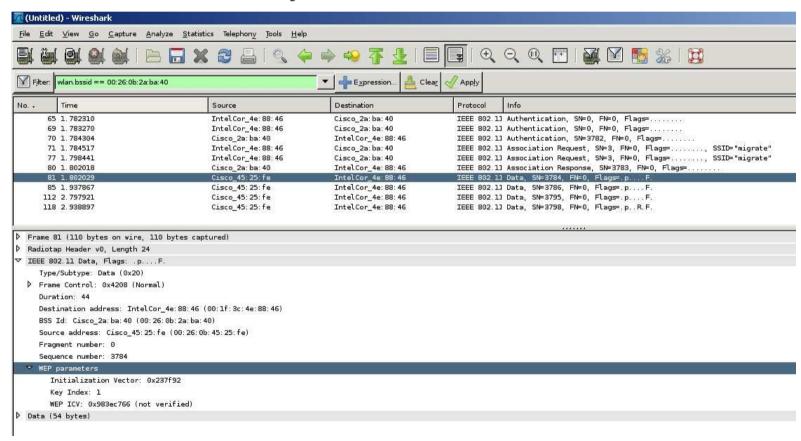
```
ap# configure terminal
ap(config)# interface dot11radio 0
ap(config)# bridge-group 1 port-protected
ap(config)# end
```



www.coresecurity.com

With PSPF Enabled...

Each time a WEP station joins...

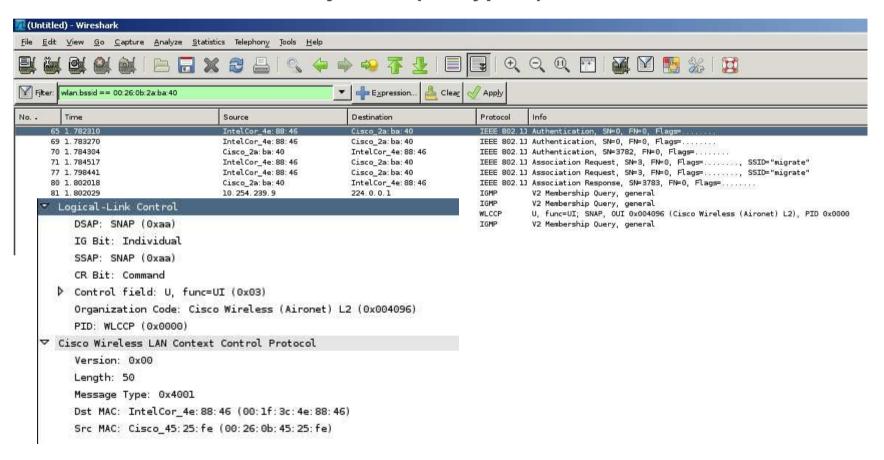




www.coresecurity.com

• • • With PSPF Enabled...(2)

Each time a WEP station joins... (decrypted)





www.coresecurity.com

With PSPF Enabled...: the attack

- 1. Perform an authentication and association as a WEP station against the target access point.
- 2. Continuously send Reassociation requests.
- 3. Capture the WEP frames sent by the access point to the WEP station.
- 4. Run patched aircrack-ng against the captured frames to obtain the WEP key.
- Patched aircrack-ng:
 - Added logic to determine if a WEP-encapsulated frame is a WLCCP packet based on its characteristic size.
 - Integrated WLCCP WEP-encapsulated frames into PTW attack.



www.coresecurity.com

Demo: Bypassing PSPF

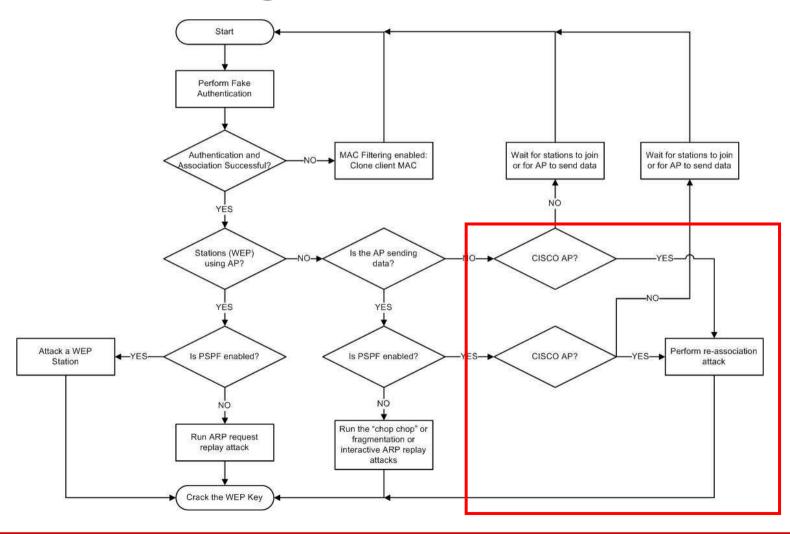
Who doesn't like a third demo...?

0 0 0 0



www.coresecurity.com

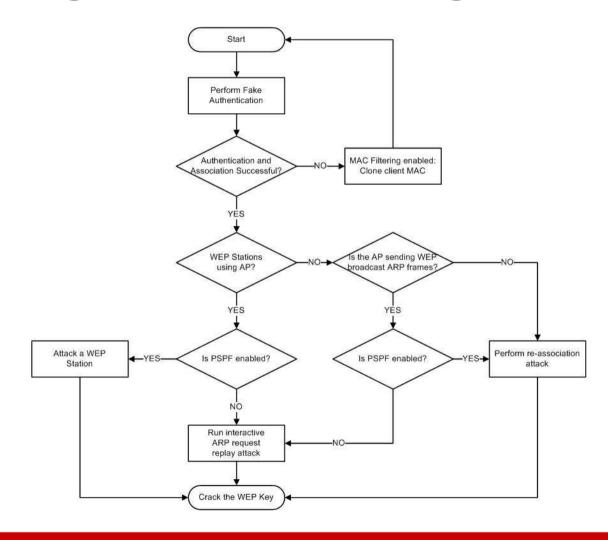
WEP Cracking Flowchart





www.coresecurity.com

WPA Migration Mode Cracking Flowchart

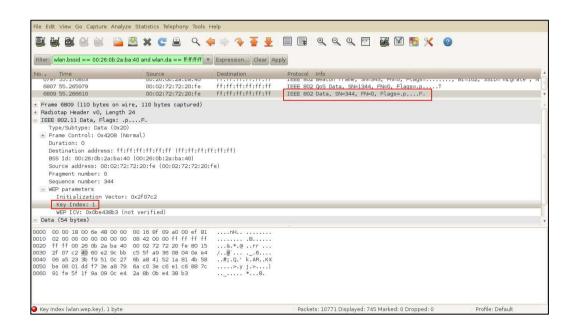


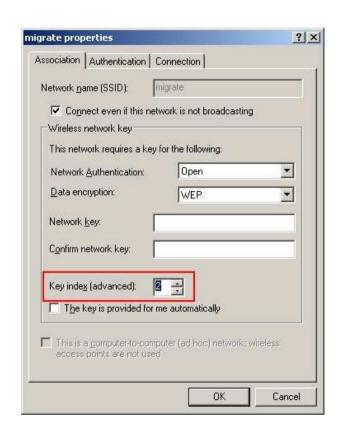


www.coresecurity.com

We have the WEP key... now what?

- Obtain the SSID
- Obtain the WEP key ID





iwconfig <WIFI INTERFACE> essid <SSID> key [<KEY_ID>] <KEY>



www.coresecurity.com

Mitigations and Recommendations

The "truly" interesting...

0 0 0 0

Mitigations and Recommendations



www.coresecurity.com

• Solutions...





Mitigations and Recommendations



www.coresecurity.com

Mitigation strategies

- Enable PSPF (Public Secure Packet Forwarding).
- Enable MAC filtering.
- Limit signal strength (to only cover the required area).
- Implement time-based access control.

Don't forget...

The attack is still possible under these constraints!!!

Mitigations and Recommendations



www.coresecurity.com

Recommendations

- Use two SSID with separate VLANs:
 - WPA-SSID
 - WEP-SSID
- Put all the filtering you can think of in the WEP-SSID, as it WIII
 be compromised... VPN over the Wi-Fi, etc.
- See "Integrated deployments" of "Cisco wireless LAN security" by Krishna Sankar, Sri Sundaralingam, Andrew Balinsky.

http://books.google.com/books?id=n_2eZtajsBUC&lpg=PP1 &pg=PA277#v=onepage&q&f=false

Questions...?

0 0 0 0



www.coresecurity.com



http://corelabs.coresecurity.com/index.php?module=Wiki&action=view&type=publication&name=WPA_MIGRATION_MODE